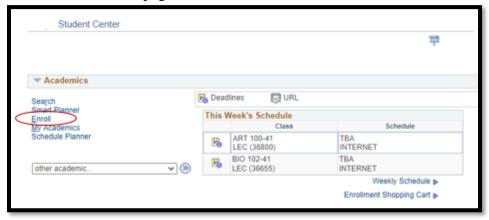


Follow the steps below to successfully drop a course(s).

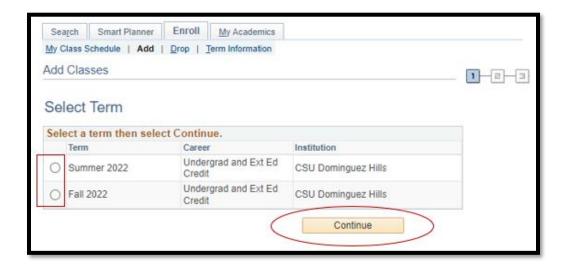
- 1. Go to https://my.csudh.edu and log onto your student account by entering your username and password then click on "Sign In".
- 2. Click on the "Student Center" application.



3. In the Student Center page, under the "Academics" section, click on "Enroll".



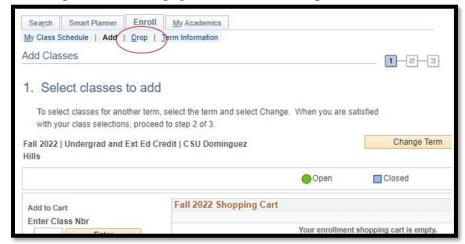
- **4.** On the **Select Term** page:
 - a. Select the Term for which you would like to drop a course, then
 - b. Click "Continue"



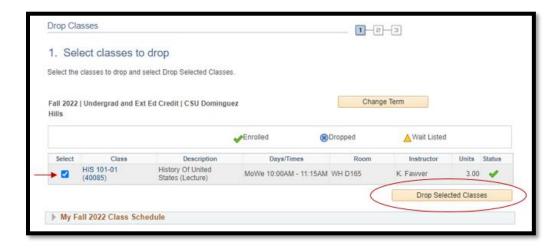
Page 1 of 4 v.6/30/2022



5. At the top of the Enroll page, click on the "Drop" link:



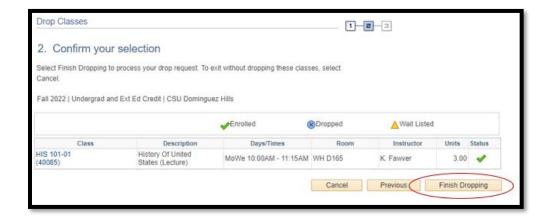
- **6.** On the **Drop** page:
 - a. Select the course(s) you would like to drop, then
 - b. Click "Drop Selected Courses"



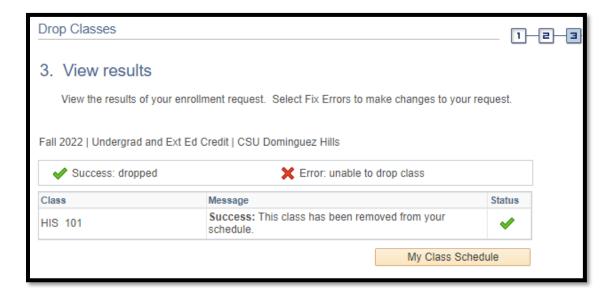
Page 2 of 4 v.6/30/2022



- **7.** On the **Confirm Your Selection** page:
 - a. Review list of classes to drop, then
 - b. Click "Finish Dropping"



- **8.** View your **Confirmation** page to see if your drop request was successful:
 - a. A green check mark indicates that you successfully dropped the course(s).
 - b. A red X indicates that you were not able to drop the course(s).



Page 3 of 4 v.6/30/2022



2022 DHFYE Summer Experience Dates:

• Mon. July 11th – Fri. August 19th

Registration Deadlines:

Withdraw

Mon. August 1st – Fri. August 19th Serious Accident/Illness Required to Withdraw

For additional questions, contact the CSUDH Registrar's Office at 310-243-3645 or email at registrar@csudh.edu.

Page 4 of 4 v.6/30/2022